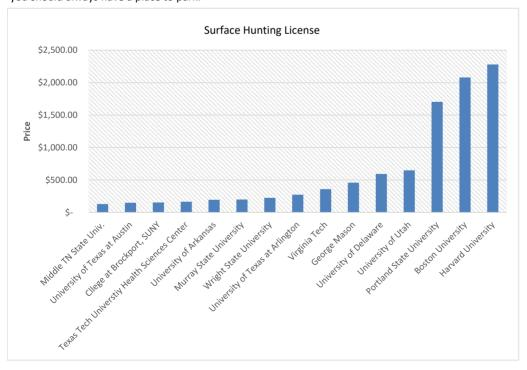
		nths) for an UNRESERVED* space in a non- asonably close to my work area, what will I
University:	pay? Enter N/A if not availab	
Kent State University	\$	152.88
Texas Tech Universtiy Health Sciences Center	\$	164.40
University of Wisconsin-La Crosse	\$	190.00
Murray State University	\$	200.00
Wright State University	\$	225.00
University of Texas at Arlington	\$	273.00
Texas A&M University	\$	325.00
George Mason	\$	460.00
University of New Mexico	\$	480.00
Oregon State University	\$	522.00
University of Massachusetts	\$	570.00
University of Delaware	\$	638.00
University of Arkansas	\$	698.75
University of Colorado Colorado Springs	\$	702.00
Georgia Tech	\$	795.00
Virginia Commonwealth University	\$	984.00
Portland State University	\$	1,704.00
Harvard University	\$	2,280.00



University:	LICEN months lots wit of a sp	a HUNTING SE* permit (12 s) for a surface lot or hout the guarantee ace, what would I nter N/A if not le.
Middle TN State Univ.	\$	130.00
University of Texas at Austin	\$	150.00
Cllege at Brockport, SUNY	\$	153.90
Texas Tech Universtiy Health Sciences Center	\$	164.40
University of Arkansas	\$	194.87
Murray State University	\$	200.00
Wright State University	\$	225.00
University of Texas at Arlington	\$	273.00
Virginia Tech	\$	360.00
George Mason	\$	460.00
University of Delaware	\$	592.00
University of Utah	\$	648.00
Portland State University	\$	1,704.00
Boston University	\$	2,080.00
Harvard University	\$	2,280.00

* Texas A&M Guarantees a space for any permit, there is no license to hunt, in other words we do not oversell lots to the point that you can come on a normal day and not find a space. When this occurs

it is generally due to unknowns such as accidents or construction personnel closing portions of lots without managments knowledge. While you may park at the back, you should always have a place to park.



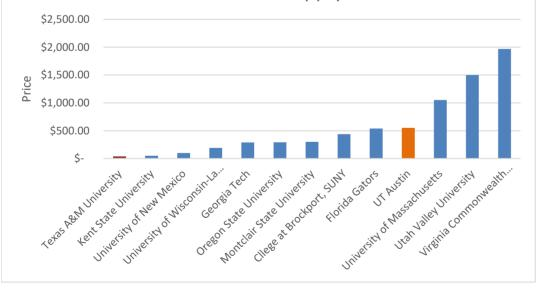
University:	month RESE hours space	y a staff permit (12 is) for a RVED* (business or 24/7) surface lot , what will I pay? N/A if not available.
Middle TN State Univ.	\$	185.00
Cllege at Brockport, SUNY	\$	440.00
Wright State University	\$	500.00
Texas Tech Universtiy Health Sciences Center	\$	582.00
UT Austin	\$	605.00
Texas A&M University	\$	631.00
Alabama	\$ \$ \$	660.00
Arkansas	\$	698.75
Virginia Tech	\$	720.00
University of Texas at Arlington	\$	825.00
Texas Tech University	\$	867.00
University of Colorado Colorado Springs	\$	930.00
George Mason	\$ \$	995.00
LSU		1,000.00
Montclair State University	\$	1,000.00
University of Arkansas	\$	1,199.91
University of New Mexico	\$	1,320.00
Florida Gators	\$	1,434.00
Georgia Tech	\$	1,545.00
University of Delaware	\$	1,633.00
University of Utah	\$	1,860.00
Virginia Commonwealth University	\$	1,968.00
Oregon State University	\$	2,286.00
Portland State University	\$ \$	3,000.00
Harvard University	\$	4,320.00

If I buy a staff permit (12 months) for a RESERVED* (business hours or 24/7) surface lot space, what will I pay? Enter N/A if not available.



University:	If a department c supplemental per to be used in con regular permit to access for officia would they pay?	mit (12 months) junction with a gain additional
Texas A&M University	\$	41.00
Kent State University	\$	50.00
University of New Mexico	\$	100.00
University of Wisconsin-La Crosse	\$	190.00
Georgia Tech	\$	290.00
Oregon State University	\$	291.00
Montclair State University	\$	300.00
Cllege at Brockport, SUNY	\$	440.00
Florida Gators	\$	540.00
UT Austin	\$	554.00
University of Massachusetts	\$	1,050.00
Utah Valley University	\$	1,500.00
Virginia Commonwealth University	\$	1,968.00

If a department could purchase a supplemental permit (12 months) to be used in conjunction with a regular permit to gain additional access for official business, what would they pay?

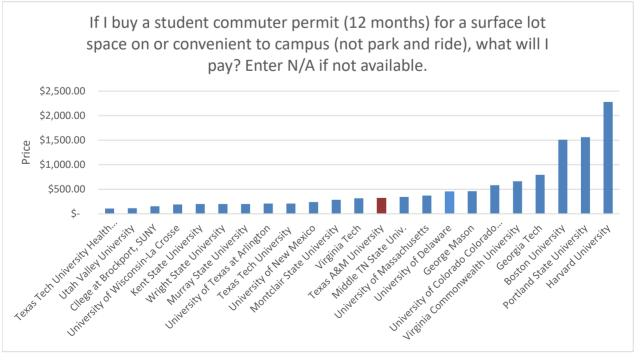


University:	If you offer RESERVED* (business hours or 24/7) spaces, do you consider those you have an exception or can they be requested by any staff member?	
Open-Ended Response	Response	Other, please specify
Portland State University Utah Valley University Harvard University	These spaces are available t These spaces are available t These spaces are available t	o any staff member
Kent State University	Other, please specify	N/A
Wright State University	These spaces are available t	•
University of Delaware	These spaces are considered	•
George Mason	These spaces are considered	d exceptions
University of New Mexico	These spaces are available t	-
University of Texas at Arlington	These spaces are available t	
Cllege at Brockport, SUNY	Other, please specify	Specific # allowed, by lottery
Murray State University	These spaces are considered	d exceptions
Texas Tech Universtiy Health Sciences Center	These spaces are available t	o any staff member
Middle TN State Univ.	These spaces are considered	d exceptions
Georgia Tech	These spaces are available t	•
Montclair State University	These spaces are considered	d exceptions
Virginia Commonwealth University	These spaces are available t	•
. .	·	
Oregon State University	These spaces are considered	d exceptions
University of Arkansas	These spaces are considered	d exceptions
Virginia Tech	These spaces are considered	d exceptions
University of Colorado Colorado Springs	These spaces are considered	
Boston University	These spaces are considered	•
University of Massachusetts	These spaces are considered	d exceptions
University of Wisconsin-La Crosse	Other, please specify	N/A
University of Utah	These spaces are available t	o any staff member

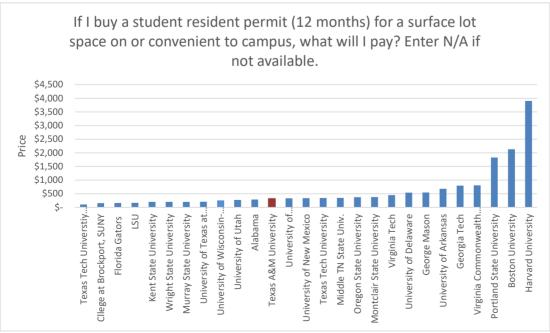
University:	(park an (12 mon would I p	If I buy a remote lot (park and ride) permit (12 months), what would I pay? Enter N/A if not available.	
Virginia Tech	\$	30.00	
University of Arkansas	\$	70.49	
Murray State University	\$	100.00	
University of Texas at Arlington	\$	105.00	
Oregon State University	\$	108.00	
Kent State University	\$	155.00	
University of Delaware	\$	164.00	
University of New Mexico	\$	180.00	
George Mason	\$	195.00	
University of Colorado Colorado Springs	\$	235.00	
Virginia Commonwealth University	\$	684.00	
Harvard University	\$	2,280.00	



University:	permit (1 surface l convenie park and	student commuter 2 months) for a ot space on or ent to campus (not ride), what will I er N/A if not
Texas Tech University Health Sciences Center	\$	107.40
Utah Valley University	\$	115.00
Cllege at Brockport, SUNY	\$ \$ \$ \$ \$ \$ \$ \$ \$ \$ \$ \$ \$ \$ \$ \$ \$	153.90
University of Wisconsin-La Crosse	\$	190.00
Kent State University	\$	200.00
Wright State University	\$	200.00
Murray State University	\$	200.00
University of Texas at Arlington	\$	210.00
Texas Tech University	\$	210.00
University of New Mexico	\$	240.00
Montclair State University	\$	285.00
Virginia Tech	\$	315.00
Texas A&M University	\$	319.00
Middle TN State Univ.	\$	345.00
University of Massachusetts	\$	371.00
University of Delaware	\$	456.00
George Mason	\$	460.00
University of Colorado Colorado Springs	\$	583.00
Virginia Commonwealth University	\$ \$ \$ \$ \$ \$	662.00
Georgia Tech	\$	795.00
Boston University	\$	1,508.00
Portland State University	\$	1,560.00
Harvard University	\$	2,280.00

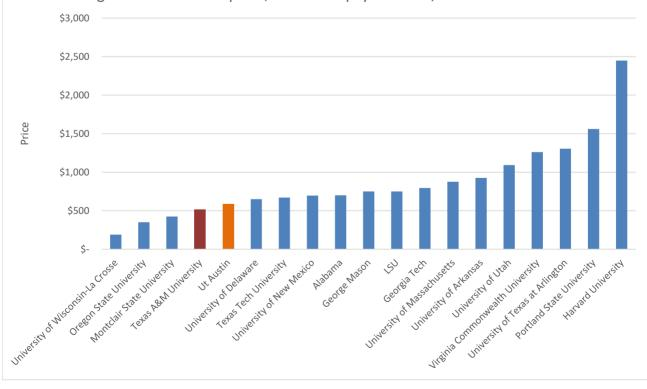


University:		mit (12 a surface lot convenient what will I
Texas Tech Universtiy Health Sciences Center	\$	107
Cllege at Brockport, SUNY	\$	154
Florida Gators		160
LSU	\$ \$ \$ \$	165
Kent State University	\$	200
Wright State University	\$	200
Murray State University	\$	200
University of Texas at Arlington	\$	207
University of Wisconsin-La Crosse	\$ \$ \$	240
University of Utah		270
Alabama	\$ \$ \$ \$	287
Texas A&M University	\$	319
University of Massachusetts	\$	333
University of New Mexico	\$	336
Texas Tech University	\$	340
Middle TN State Univ.	\$	345
Oregon State University	\$ \$ \$ \$	372
Montclair State University	\$	375
Virginia Tech	\$	450
University of Delaware	\$ \$	540
George Mason		545
University of Arkansas	\$	679
Georgia Tech	\$	795
Virginia Commonwealth University	\$ \$	806
Portland State University	\$	1,824
Boston University	\$ \$	2,132
Harvard University	\$	3,900

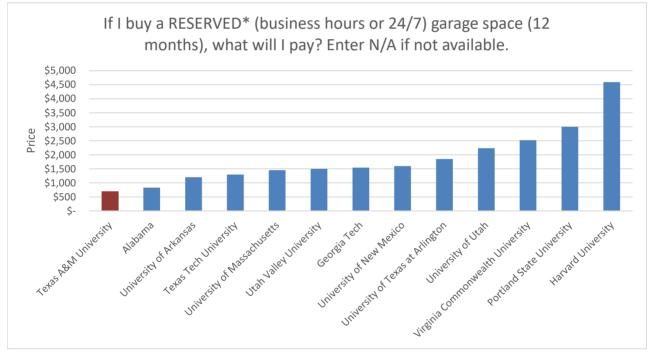


University:	space with	an VED* garage a guarantee ice, what will I
University of Wisconsin-La Crosse	\$	190
Oregon State University	\$ \$ \$ \$ \$ \$ \$	351
Montclair State University	\$	425
Texas A&M University	\$	515
Ut Austin	\$	588
University of Delaware	\$	649
Texas Tech University	\$	670
University of New Mexico	\$	696
Alabama	\$	700
George Mason	\$ \$ \$ \$	750
LSU	\$	750
Georgia Tech	\$	795
University of Massachusetts	\$	876
University of Arkansas	\$ \$	926
University of Utah	\$	1,092
Virginia Commonwealth University	\$ \$	1,260
University of Texas at Arlington	\$	1,304
Portland State University	\$ \$	1,560
Harvard University	\$	2,448

If I buy a permit (12 months) for an UNRESERVED* garage space with a guarantee to find a place, what will I pay? Enter N/A if not available.

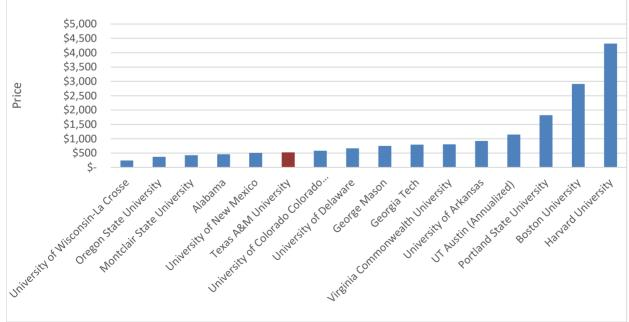


University:	(business 24/7) gara (12 month	
Texas A&M University	\$	704
Alabama	\$	830
University of Arkansas	\$	1,200
Texas Tech University	\$	1,300
University of Massachusetts	\$	1,456
Utah Valley University	\$	1,500
Georgia Tech	\$	1,545
University of New Mexico	\$	1,600
University of Texas at Arlington	\$	1,850
University of Utah	\$	2,238
Virginia Commonwealth University	\$	2,520
Portland State University	\$	3,000
Harvard University	\$	4,596

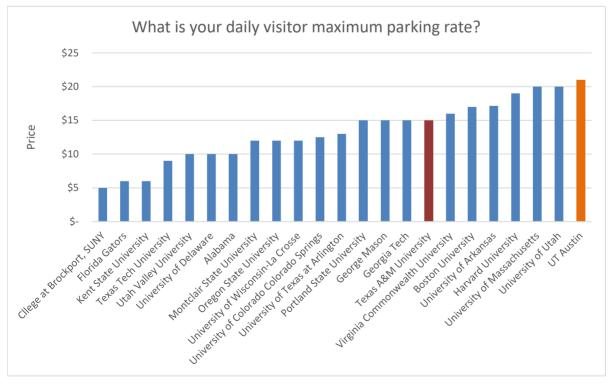


University:	(12 month UNRESEF space with find a plac	esident permit s) for an RVED* garage a guarantee to e, what will I r N/A if not
University of Wisconsin-La Crosse	\$	240
Oregon State University	\$	372
Montclair State University	\$	425
Alabama	\$ \$	460
University of New Mexico	\$	504
Texas A&M University	\$	515
University of Colorado Colorado Springs	\$	583
University of Delaware	\$	668
George Mason	\$	750
Georgia Tech	\$	795
Virginia Commonwealth University	\$	806
University of Arkansas	\$	926
UT Austin (Annualized)	\$	1,148
Portland State University	\$	1,824
Boston University	\$	2,912
Harvard University	\$	4,320

If I buy a resident permit (12 months) for an UNRESERVED* garage space with a guarantee to find a place, what will I pay? Enter N/A if not available.



University:	daily v maxim	What is your daily visitor maximum parking rate?	
Cllege at Brockport, SUNY	\$	5	
Florida Gators	\$	6	
Kent State University	\$ \$	6	
Texas Tech University	\$	9	
Utah Valley University	\$ \$	10	
University of Delaware		10	
Alabama	\$	10	
Montclair State University	\$	12	
Oregon State University	\$	12	
University of Wisconsin-La Crosse	\$	12	
University of Colorado Colorado Springs	\$	13	
University of Texas at Arlington	\$	13	
Portland State University	\$	15	
George Mason	\$ \$ \$	15	
Georgia Tech	\$	15	
Texas A&M University	\$	15	
Virginia Commonwealth University	\$	16	
Boston University	\$	17	
University of Arkansas	\$	17	
Harvard University	\$ \$	19	
University of Massachusetts		20	
University of Utah	\$	20	
UT Austin	\$	21	



University:	charge	What do you charge for a lost ticket?	
Kent State University	\$	6	
Virginia Tech	\$	6	
University of Delaware	\$	10	
Montclair State University	\$	12	
Portland State University	\$	15	
George Mason	\$	15	
Virginia Commonwealth University	\$	16	
Boston University	\$	17	
Harvard University	\$	19	
University of New Mexico	\$	20	
Georgia Tech	\$	20	
University of Massachusetts	\$	20	
UT Austin	\$	36	
Texas A&M University	\$	40	

