

Texas A&M Bike Share Vec



Transportation Services Advisory Committee March 2, 2022

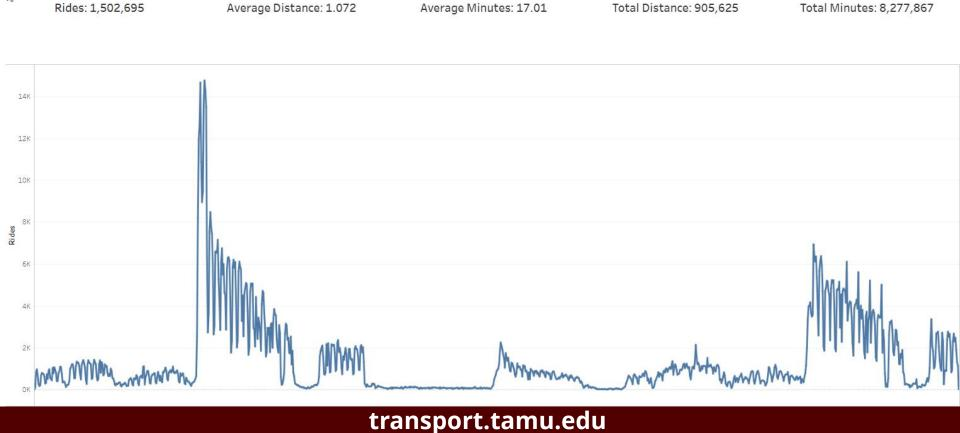
Byron Prestridge, Manager, Sustainable Transportation

transport.tamu.edu



Veo launches services in January 2019

Since then, 1.5 million rides have been provided



...what?!

905,625 miles travelled

- over 36 trips around earth
- Almost 2 round trips to the moon

8,277,867 minutes

• 15 years 9 months

Highest daily use

- August 28, 2019
 - 14,313 rides

Highest monthly use

- September 2019
 - 161k rides





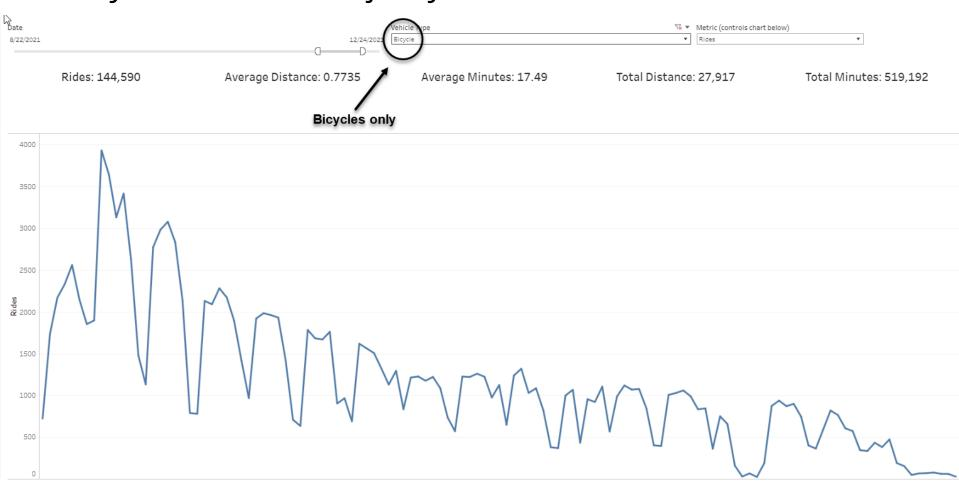
Fall 2021 semester trends





Fall 2021 semester trends

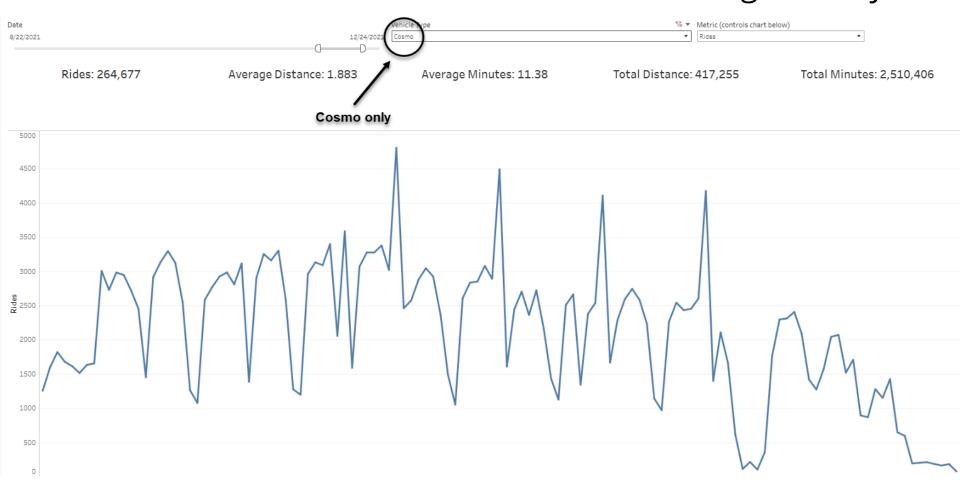
Bicycles won the majority for the start to the semester



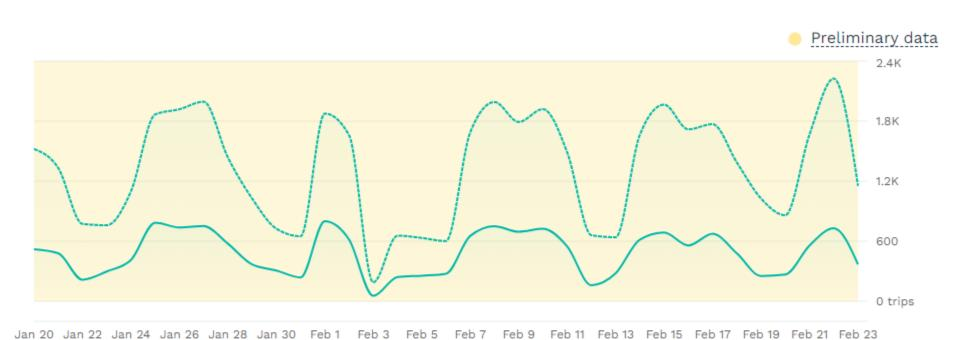


Fall 2021 semester trends

The Cosmos were the winner on home football game days!



Spring 2022 to date



Trips By Date | Starts | VeoRide | Bikes

Total: 16,945 trips

Median Per Day: 519 trips

Trips By Date | Starts | VeoRide | Other

Total: 46,341 trips

Median Per Day: 1,438 trips



Area of Operation

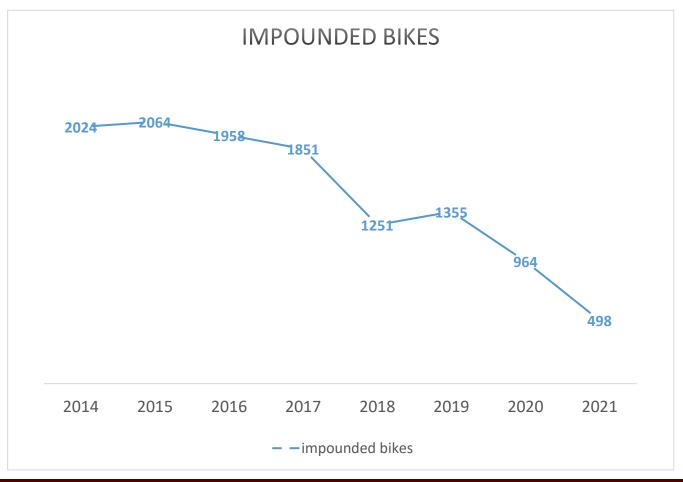




Geofence Slow Zones

Why does shared mobility work?

Reduction in the total number of bikes on campus

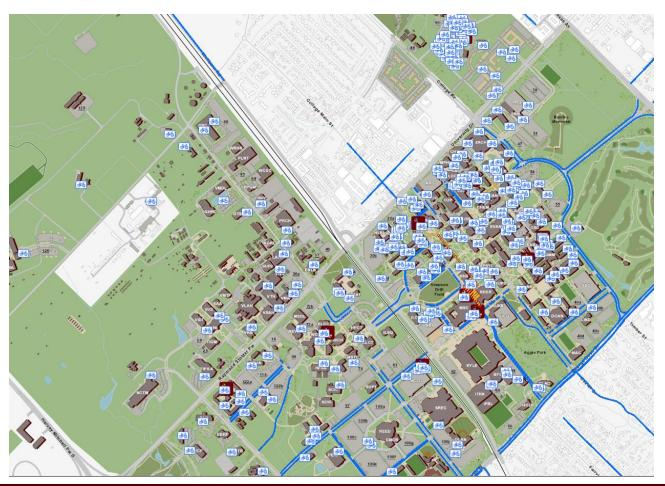


transport.tamu.edu



Why does shared mobility work?

Find a rack and you'll find a bike or Cosmo





Veo fleet management

Off-site warehouse





No break for Veo Operations between Fall and Spring!

- Fork caps: over 1400 were finally received and 700 cosmos have new caps
- Bicycle seats and cable tethers: 400 replaced with another 400 seats on the way



Messaging and Outreach



Questions?

Thank you for your time.





Byron Prestridge Manager Sustainable Transportation

bikes@tamu.edu